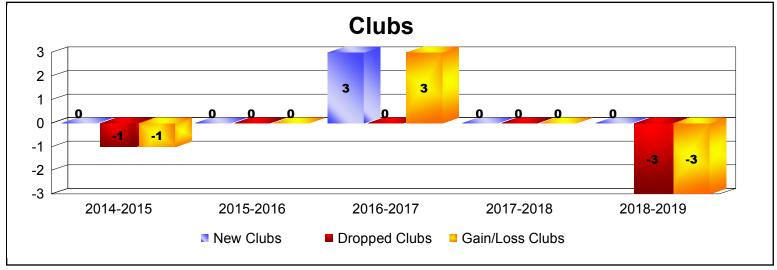
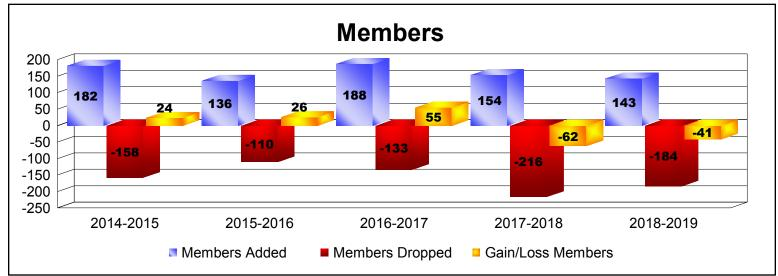
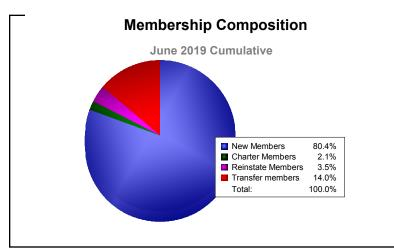
District A 16

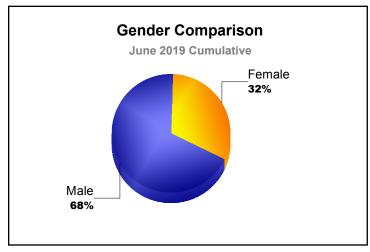
As of June 2019 Cumulative

Year	New Clubs	Dropped Clubs	Gain/ Loss Clubs	New Members	Charter Members	Reinstate Members	Transfer Members	Total Member Added	Total Members Dropped	Gain/ Loss Members
2014-2015	0	-1	-1	163	1	6	12	182	-158	24
2015-2016	0	0	0	117	5	6	8	136	-110	26
2016-2017	3	0	3	101	71	4	12	188	-133	55
2017-2018	0	0	0	128	7	4	15	154	-216	-62
2018-2019	0	-3	-3	115	3	5	20	143	-184	-41
Average	1	-1	0	125	17	5	13	161	-160	0









MBR0065 Page 1 of 1 10/3/2019 3:07:31PM